Voscom

VOS-4FOM-DCCT/R

Fiber Optic Contact Closure Transmission 4-Channel Duplex Contact Closure over Fiber

Contact Closure

System Design

Fiber Optic Contact Closure Transmitter & Receiver


VOS-4FOM-DCCT/R provides for the digital transmission of 4-Channel Duplex dry contact closure input signal over one fiber.


Applications for Alarm Event Triggering, Building Automation and Environmental Control Systems, Fire & Alarm Systems, Gate control, PIR signal Transmission, Traffic Signal Control Equipment, etc.

Stand-alone or rack-mount. All units of VOS-4FOM-DCCT/R come in an insert card version. The cards can be inserted into our our 16-slot, 19inch 4U rack-mountable card cage (VOS-CH04).



Panel

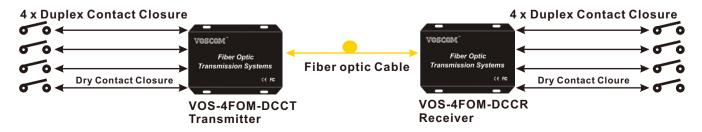




Features

- Dry Contact Closure over one fiber
- By default, the dry contact closure status is normally open.
- Multi-mode Fiber Support for Distances up to 500m
- Single-Mode Fiber Support for Distances up to 100 km
- LED Status Provide Rapid Indication of Operating Parameters
- No EMI or RFI and no ground loops
- Stand alone or rack-mount

Typical Configuration



Contact Closure over Fiber

Ordering Information

Model Number		Fiber Mode	Wavelengths	Optical Power	Maximum Transmission
Transmitter	Receiver	Fibel Mode	Wavelengths	Budget	Distance
VOS-4FOM-DCCMT	VOS-4FOM-DCCMR	Multi-Mode	1310nm/1550nm	16dB	500m
VOS-4FOM-DCCST	VOS-4FOM-DCCSR	Single-Mode	1310nm/1550nm	12dB	20km
VOS-4FOM-DCCST-4	VOS-4FOM-DCCSR-4	Single-Mode	1310nm/1550nm	18dB	40km
VOS-4FOM-DCCST-6	VOS-4FOM-DCCSR-6	Single-Mode	1310nm/1550nm	25dB	60km

Note:

- The Optical Power Budget data fit Mulit-mode(62.5/125 μm), Single-Mode(9/125 μM.).
- \bullet When using 50/125 μ M. multimode fiber, subtract 3 dB from the optical power budget.
- Optical transmission distance is limited to optical loss of the fiber and any additional loss introduced by connectors, splices and patch panels.
- Maximum transmission distance is also limited by fiber bandwidth.
- Power adapter is manufactured by third party and is supplied with fitted screw-terminal output cables. Power adapter included (for standalone) US, European, UK or Australian power plug.
- Please feel free to consult factory for any special requirement and customization

Specification

Contact Closure	• Connector		
Number of Channels: 4-Channel Duplex CC Data Formats: Dry Contact Closure Status: Normally Open (Default) Response Time: 2 ms Relay/Contact Rating: 0.5 A @ 120VAC 0.25 A @ 240VAC		FC/PC or ST/PC Optional Screw terminal block	
1A@30VDC	• Electrical & Mechanical		
5A@6VDC Max output power: 30W	Power Consumption: Stand-Alone Dimensions:	AC 100V~240V	
	• Environmental		
* Note: the contact closure can also support Normally Closed status, but this must be configured by the factory, so please choose the configuration prior to placing the order.	· ·		

www.voscom.com 2